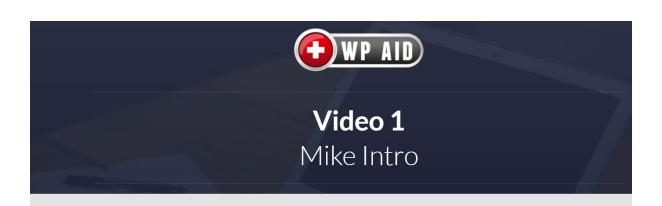


·	
ideo Triggers	
Selected Integrations:	https://digitaltrailblazer.api-us1.com
nply paste your Wistia, YouTu	be or Vimeo embed code here.
	5" <u>src="https</u> :// <u>www.youtube.com</u> /embed/ <u>MUqDWhTIPzg</u> " ometer; autoplay; encrypted-media; gyroscope; picture-in-picture"
Next Step	configure intervals to apply tags to viewers.
Additional Options	
<ul> <li>Disable contact id verification</li> <li>This allows you to use Video Trigg</li> </ul>	n ers on platforms that don't expose contact id. (ClickFunnels)
ool Name	
Save	
	© 2019 PlusThis.
	Billing Policy EULA Privacy Policy

Intro video.





Video Trigger - Mike Turner Intro Video Video Triggers

# Where would you like to use this video?

### My Website

Put this video code where you would like your video to appear. For video triggers to function properly, you must pass the contact record id and email address to the page that uses this code. In Email Builder, append this snippet to the end of the link (the link should be to the page that has your video): ?Id=%CONTACTID%&Email=%EMAIL%

<script type="text/javascript" src="https://static.plusthis.com/ext/PTFeatureBase.min.js"></script>
<script type="text/javascript" src="https://static.plusthis.com/ext/PTVideoTriggers.min.js"></script></script></script></script></script></script></script></script></script></script></script></script></script></script></script></script></script></script></script></script></script></script></script></script></script></script></script></script></script></script></script></script></script></script></script></script></script></script></script></script></script></script></script></script></script></script></script></script></script></script></script></script></script></script></script></script></script></script></script></script></script></script></script></script></script></script></script></script></script></script></script></script></script></script></script></script></script></script></script></script></script></script></script></script></script></script></script></script></script></script></script></script></script></script></script></script></script></script></script></script></script></script></script></script></script></script></script></script></script></script></script></script></script></script></script></script></script></script></script></script></script></script></script></script></script></script></script></script></script></script></script></script></script></script></script></script></script></script></script></script></script></script></script></script></script></script></script></script></script></script></script></script></script></script></script></script></script></script></script></script></script></script></script></script></script></script></script></script></script></script></script></script></script></script></script></script></script></script></script></script></script></script></script></script></script></script></script></script></script></script></script></script></script></script></script></script></script></script></script></script></script></script></script></script></script></sc

<iframe width="560" height="315" src="https://www.youtube.com/embed/MUqDWhTIPzg?enablejsapi=1"
frameborder="0" allow="accelerometer; autoplay; encrypted-media; gyroscope; picture-in-picture" allowfullscreen=""
id="yt\_MUqDWhTIPzg" class="yt\_MUqDWhTIPzg"></iframe>
<script type="text/javascript">

PTVideoTriggers.listen({

type: "youtube",

playerId: "yt\_MUqDWhTIPzg",

feature: "8830-JRb0dZzuoFwPZuQ2phC2tbgDdXyoD39A1IDSawtV",

triggerType: "cue",

#### Enable safe mode

For services that fail to safely inject the embed code in a preview. (e.g. ClickFunnels)

## Copy Code

## ClickFunnels Usage

To use the Video Triggers on a ClickFunnels page, you will need to place the full PlusThis embed code (with safe mode enabled) into a **video embed element**, with a Custom Embed selected as the Video Type. Ensure that you pass the proper parameters to the page, by using the link generator below.

## Link Generator

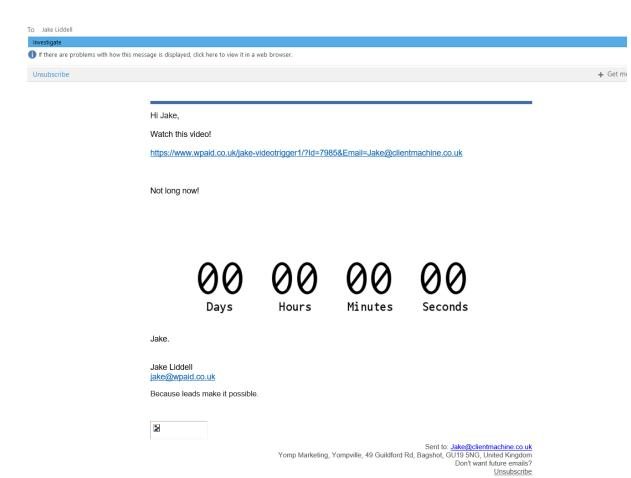
This Tool will remember your visitors for future visits, but the initial visit needs to include the appropriate information. Use the link generator to generate a link that contains the necessary data. The generated link will only work properly in ActiveCampaign emails.

URL to the page that will have the PlusThis Video Triggers embed code:

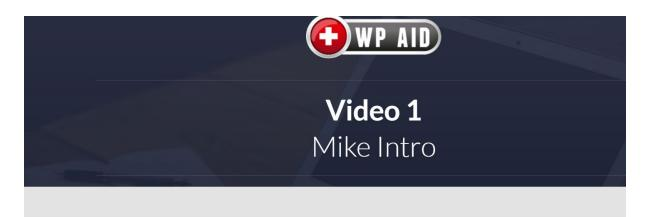
https://www.wpaid.co.uk/jake-videotrigger1/

Use the following link in ActiveCampaign emails: https://www.wpaid.co.uk/jake-videotrigger1/?ld=%CONTACTID%&Email=%EMAIL%

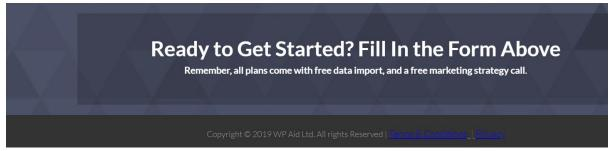
AccessAlly



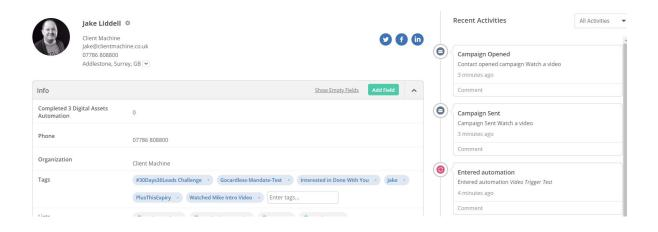
Email sent to punter.







## Watched more than a minute



Tag has been applied successfully – ready for further follow-ons.

## ActiveCampaign **>**

Jake Liddell has watched!

View Contact

## Contact Info

Email <u>Jake@clientmachine.co.uk</u>

Name Jake Liddell
Phone 07786 808800
Organization Client Machine

Contact score Completed 3 Digital Assets Automation 0

Subscribed Date 2017-02-10 15:22:43

Landline

Webinar - Test Title
Webinar - Test Start Date
Webinar - Test Join Link

Webinar - Test Number of Minutes Attended

Team have been informed, ready to follow up.